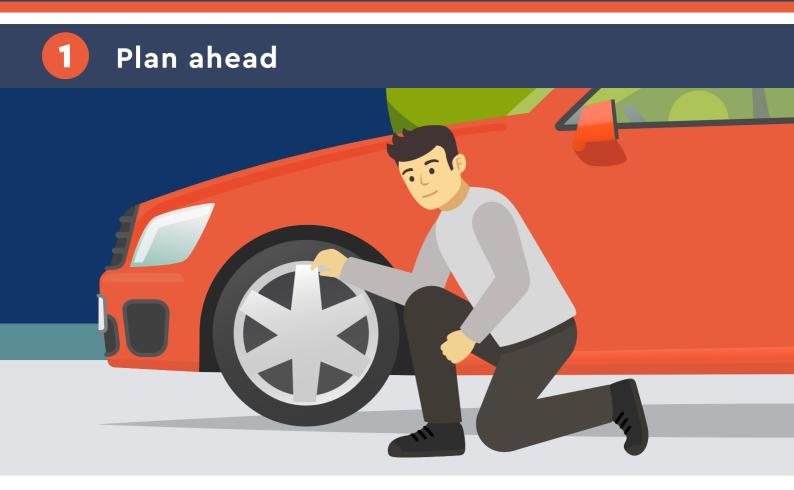
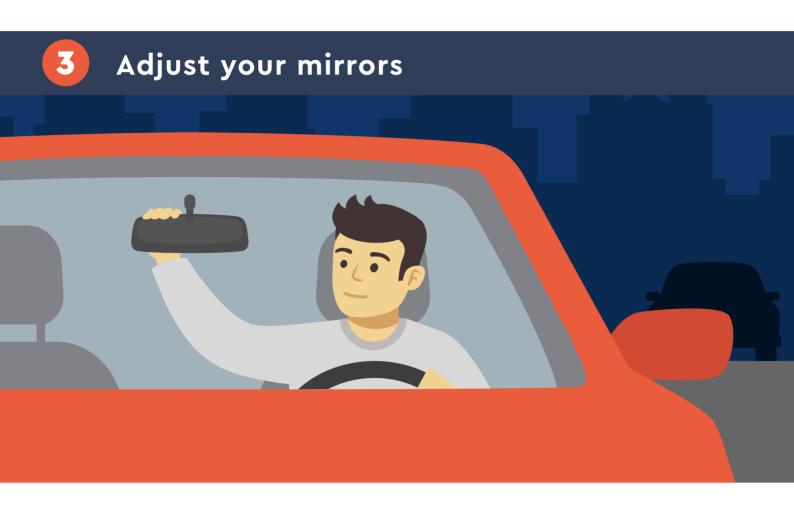
Safety Tips: Driving in the Dark



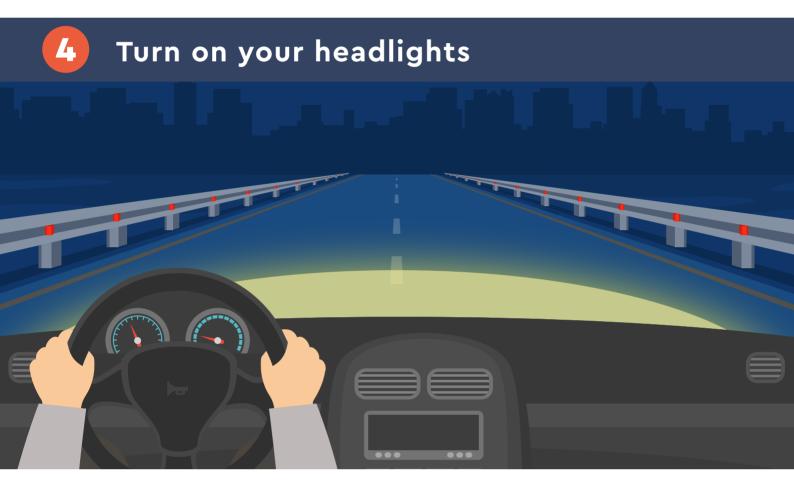
Check your headlights, tyres and windscreens before you drive. It's also a good idea to plan ahead, especially if it's an unfamiliar route.

Clean your windscreen 2

A dirty windscreen, or one that has damage such as scratches or cracks, can intensify glare and make it harder to see, increasing your chances of an accident.



One way you can do this is to adjust your rearview and side mirrors in order to avoid glare and account for nighttime driving conditions.



This means that even during these twilight hours, the view of the road remains fully lit.



The increased loss of visibility means that you should consider leaving a larger gap than normal.

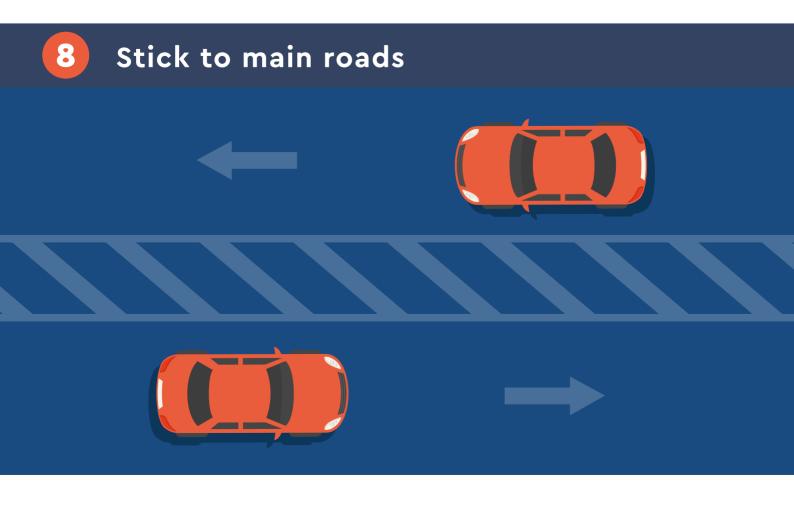


Plus, when driving in rural areas on country roads, keep an eye out for animals and wildlife.

Drive carefully through water



When approaching puddles or standing water, go through it slowly; if unsure of its depth.



We recommend sticking to main roads when driving during the night. Country or rural roads are not as well-lit as main roads

At The Windscreen Company, we offer leading repairs and replacement services to cars of all types of make and model. Operating across the West Midlands and the South East, get in touch with our team today to find out more.

> 0800 998 1068 www.thewindscreencompany.co.uk

THE WINDSCREEN COMPANY GROUP

